















PS-12180HD-M5 12V 18.0 AH @ 20-hr. 12V 16.7 AH @ 10-hr.

Rechargeable Sealed Lead Acid Battery PS HD - Heavy Duty Series

TERMINALS: (mm)

T12: Threaded insert with 5mm stud fastener





Torque: 2.0~3.0 Nxm

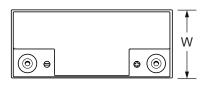
FEATURES

- Heavy duty (HD) construction with high vibration tolerance
- · Punch-plate design yielding ultra-low impedance
- Absorbent Glass Mat (AGM) technology for superior performance
- · High-rate discharge characteristics matching 'pure lead' products
- Valve regulated, maintenace free spill proof construction
- · Rugged impact resistant ABS case and cover

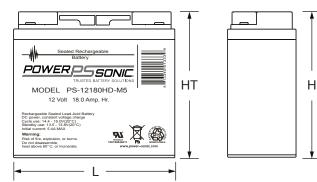
APPROVALS

- Approved for transport by air. D.O.T., I.A.T.A., F.A.A. and C.A.B. certified
- U.L recognized
- ISO9001:2015 Quality management systems

DIMENSIONS: inch (mm)



- L: 7.14 (181) **W**: 3.03 (77)
- **H:** 6.59 (167) HT: 6.59 (167)
- Tolerances are +/- 0.04 in. (+/- 1mm) and +/- 0.08 in. (+/- 2mm) for height dimensions. All data subject to change without notice.



PERFORMANCE SPECIFICATIONS

Recommended Power Sonic Chargers

Nominal Voltage		12 volts (6 cells)
5-hr.	(900mA to 10.80 volts) (1.7A to 10.80 volts) (3.0A to 10.50 volts) (11.1A to 9.60 volts)	18.0 AH 16.7 AH 15.1 AH 11.1 AH 8.0 AH
Approximate Weight		13.38 lbs. (6.07 kg)
Internal Resistance (approx.)		8.0 milliohms
Max Discharge Current (5 min.)		57.9 amperes
Max Short-Duration Discharge Current (5 Sec.)		270.0 amperes
Shelf Life (% of nominal capacity at 68°F (20°C) 1 Month 3 Month 6 Month		97% 91% 83%
Operating Temperature Range Charge Discharge		5°F (-15°C) to 122°F (50°C) -4°F (-20°C) to 140°F (60°C)
Case		ABS Plastic
		PSC-122000A-C PSC-124000A-C

CORPORATE HEADQUARTERS (USA AND INTERNATIONAL EXCLUDING EMEA)

Power-Sonic Corporation

7550 Panasonic Way, San Diego, California 92154

- T: +1 (619) 661 2020
- F: +1 (619) 661 3650
- **E**: customer-service@power-sonic.com

POWER-SONIC EUROPE LIMITED

(EMEA - EUROPE, MIDDLE EAST AND AFRICA)

3 Buckingham Square, Hurricane Way, Wickford,

- Essex SS11 8YQ T: +44 (0)1268 560686 F: +44 (0)1268 560902
- E: salesEMEA@power-sonic.com

To ensure safe and efficient operation always refer to the latest edition of our Technical Manual, as published on our website © 2018. Power-Sonic Corporation. All rights reserved. All trademarks are the property of their respective owners All data subject to change without notice. E&O.E

PSC-122000-PC

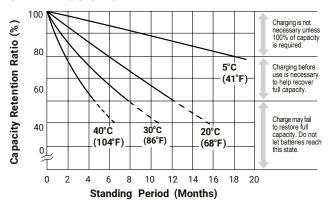
PSC-124000-PC

PSC-243500-PC

PS-12180HD-M5 12V 18.0 AH @ 20-hr. 12V 16.7 AH @ 10-hr.

Rechargeable Sealed Lead Acid Battery
PS HD – Heavy Duty Series

SHELF LIFE & STORAGE



CHARGING

Cycle Applications: Apply constant voltage charge at 2.35v/c - 2.45v/c (14.1 - 14.7v for 12v Monobloc) at 20°C. Initial charging current should be set at less than 0.25C Amps. Switch to float charge to avoid overcharging.

"Float" or "Stand-By" Service: Apply constant voltage charge of 2.25v/c – 2.30v/c (13.5 to 13.8 volts for 12v Monobloc at 20°C. When held at this voltage, the battery will seek its own current level and maintain itself in a fully charged condition.

Temperature Compensation: Charging Voltage for both Cyclic and Standby applications should be regulated in relation to ambient temperature. As temperature rises charging voltage should be reduced to prevent overcharge and increased as temperature falls to avoid undercharge.

For further charging information including temperature compensation factors, see Power Sonic Technical Manual/Power Sonic Charger specifications.

APPLICATIONS

- Fire and security
- Emergency Lighting
- Medical
- Wind
- Solar

CORPORATE HEADQUARTERS (USA AND INTERNATIONAL EXCLUDING EMEA)

Power-Sonic Corporation 7550 Panasonic Way, San Diego,

California 92154
T: +1 (619) 661 2020
F: +1 (619) 661 3650

E: customer-service@power-sonic.com

POWER-SONIC EUROPE LIMITED

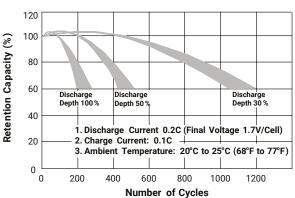
(EMEA – EUROPE, MIDDLE EAST AND AFRICA)

3 Buckingham Square, Hurricane Way, Wickford, Essex SS11 8YQ

T: +44 (0)1268 560686 F: +44 (0)1268 560902

E: salesEMEA@power-sonic.com

LIFE CHARACTERISTICS IN CYCLIC USE



CHARGERS

Power Sonic offers a wide range of chargers suitable for batteries with a variety of capacities.

Please refer to our website for more information on our switch mode and transformer type chargers.

Please contact our technical department for advice if you have difficulty in locating a suitable charger.

FURTHER INFORMATION

Please refer to our website www.power-sonic.com for a complete range of useful downloads, such as product catalogs, material safety data sheets (MSDS), ISO certification, etc.

